
#### Modern Woodmen of America 1701 1st Avenue, Rock Island, IL 61201 Phone: 309-558-3077 or 1-800-447-9811 www.modernwoodmen.org




#### **Services Provided**

Type of Service	Face-to-Face One-on-One	Face-to-Face In a Group	By Phone	By Mail	Online
<b>Advisory Services</b>					
Educational materials about financial decisions	X			X	283.54
Educational materials about retirement plan	X			X	
Educational seminars	X	X			
Enrollment	X				
Investment education	X		X		
Provide investment planning tools	X			and the same	
Retirement calculator	X				X
Retirement planning	X		X		X

Type of Service	By Phone	By Mail	Online
Administrative Services			
Account access	X	X	X
Account transactions	X	X	X
Automatic rebalancing	X	X	
Quarterly statements		X	
Youth educational programs	X	X	

#### Modern Woodmen of America

T701 1st Avenue, Rock Island, IL 61201 Phone: 309-558-3077 or 1-800-447-9811 www.modernwoodmen.org



Modern Woodmen of America Variable Annuity Subaccounts


Modern Woodme Tab	le 1 – Var							
Modern Woodmen of America Variable Annuity Subaccount Options	Avei	rage Ann As of 03/	ual Tota	l Return		Bene	chmark (%	6)
	1yr.	5yr.	10yr.	Since Inception	1yr.	5yr.	10yr.	Since Inception
International Options								
T. Rowe Price International Stock	27.77	7.25	6.56	5.21	21.51 Morga		4.97 Europe, ast Index	N/A Asia and Far
Fidelity VIP Overseas – Initial Class	27.77	6.89	6.59	6.09	22.01 Morga	CARLOTTE STATE OF THE STATE OF	5.50 Europe, a ast Index	N/A Asia and Far
BNY Mellon VIF International Equity	20.06	4.29	5.04	5.27	22.01 Morga		5.50 Europe, a ast Index	N/A Asia and Far
American Funds IS New World – Class 1	29.47	8.20	6.30	8.49	26.60	8.41 MSCI Ali	8.79 Country	N/A World
American Funds IS Global Small Cap – Class 1	31.84	8.95	9.07	9.70	24.65 MSCI	7.85 All Cour	9.71 atry World	N/A Small Cap
American Funds IS Global Growth & Income – Class 1	31.39	9.88	10.13	7.56	26.20	8.41 MSCI All	8.79 Country	N/A World
Small Cap Options								
BNY Mellon VIF Opportunistic Small Cap	21.78	7.05	11.20	14.13	25.52	8.23 Russe	11.83 ll 2000 Inc	N/A dex
Calvert VP Russell 2000 Small Cap Index	25.08	7.80	11.21	7.30	25.52	8.22 Russe	11.82 ll 2000 Inc	11.42 dex
JPMorgan IT Small Cap Core – Class 1	24.58	7.56	12.52	N/A	25.52	8.23 Russe	11.83 ll 2000 Inc	9.35 dex
Mid Cap Options								
Fidelity VIP Real Estate – Initial Class	23.22	5.69	11.32	10.72	31.49		13.56 S&P 500	9.79
Calvert VP S&P MidCap 400 Index	25.82	8.64	12.23	9.16	26.20	9.02 S	12.72 S&P 400	11.84
American Century VP Capital Appreciation	35.56	10.49	12.74	9.06	35.47 Ru.		14.23 Cap Grov	N/A wth Index
T. Rowe Price Mid-Cap Growth	31.29	12.69	15.01	11.64	35.47		14.23 &P 400	9.37
Fidelity VIP Mid Cap – Service Class 2	23.17	6.86	10.18	11.80	26.20	9.03 S	12.72 &P 400	10.01
JP Morgan IT Mid Cap Value – Class 1	26.76	7.26	12.62	10.69			12.41 d Cap Val	
American Century VP Mid Cap Value	29.15	8.77	12.25	9.95	27.06 Ri	7.61 ussell Mic	12.41 d Cap Vali	N/A ue Index
Large Cap Options								
Fidelity VIP Energy – Service Class 2	9.82	-3.20	0.86	5.14	31.49	S	13.56 C&P 500	7.57
Calvert VP Nasdaq – 100 Index	38.77	16.27	17.39	4.96	39.46		18.06 asdaq 100	8.27



Fidelity VIP Growth – Initial Class	34.31	14.38	15.54	10.57	35.85 14.23 15.05 N/A Russell 3000 Index
Fidelity VIP Contrafund – Initial Class	31.58	10.30	12.30	11.23	31.49 11.70 13.56 10.26 S&P 500
T. Rowe Price New America Growth	14.93	15.08	15.09	10.16	31.49 11.70 13.56 10.13 S&P 500
T. Rowe Price Equity Income	26.40	8.06	10.63	9.42	31.49 11.70 13.56 10.13 S&P 500
BNY Mellon VIF Growth & Income	29.12	10.49	12.94	8.92	31.49 11.70 13.56 N/A S&P 500
Fidelity VIP Growth & Income – Initial Class	30.05	9.44	12.35	7.84	31.49 11.70 13.56 8.55 S&P 500
Fidelity VIP Index 500 – Initial Class	31.35	11.60	13.46	9.81	31.49 11.70 13.56 9.98 S&P 500
American Century VP Ultra	34.58	14.75	14.89	7.47	36.39 14.62 15.21 N/A Russell 1000 Growth Index
BNY Mellon Sustainable U.S. Equity Portfolio	34.01	9.34	11.80	4.60	31.49 11.70 13.56 N/A S&P 500
BNY Mellon VIF Appreciation	36.10	11.18	11.93	9.51	31.49 11.70 13.56 N/A S&P 500
T. Rowe Price Health Sciences	28.95	10.92	18.80	11.47	31.49 11.70 13.56 10.13 S&P 500
American Funds IS Growth – CL2	30.77	15.63	13.98	12.64	31.49 11.70 13.56 N/A S&P 500
American Funds IS Managed Growth – Class P1	22.01	9.87	N/A	9.94	31.49 11.70 13.56 N/A S&P 500
American Funds IS Growth-Income – Class 2	26.14	11.42	12.54	11.80	31.49 11.70 13.56 N/A S&P 500
American Funds IS Managed Growth-Income – Class P1	22.01	9.87	N/A	9.94	31.49 11.70 13.56 N/A S&P 500
American Funds IS Capital Income Builder – Class 1	18.16	N/A	N/A	4.53	31.49 11.70 13.56 N/A S&P 500
Fixed Income Option					
Fidelity VIP High Income – Service Class 2	14.77	5.35	6.40	6.91	14.41 6.14 7.48 N/A Merrill Lynch High Yield Master II Index
American Funds IS Global Bond – Class 2	7.77	2.29	1.45	3.81	6.84 2.31 2.48 N/A Barclays Global Aggregate Index
Federated Quality Bond Fund II	9.44	3.23	4.12	4.68	9.52 3.50 4.25 7.45 Barclays Capital Intermediate Cred
Cash Equivalent Option			8,14		
Federated Government Money Fund II	1.89	0.80	0.40	1.09	1.61 1.05 0.33 N/A iMoneyNet MFR Taxable Inst. Current Avg.
Balanced Options					
T. Rowe Price Moderate Allocation Portfolio	19.80	7.27	8.69	8.58	31.49 11.70 13.56 10.13 \$\$\&P\$ 500\$


#### Modern Woodmen of America

1701 1st Avenue, Rock Island, IL 61201 Phone: 309-558-3077 or 1-800-447-9811 www.modernwoodmen.org




Federated Managed Volatility Fund II	20.23	5.28	8.12	5.92	15.85 5.33 7.14 9.47 40% - Russell 1000 Value Index
					20% - Barclays High Yield 2% Issuer Capped Index
	U 106				20% - Barclays Mortgage-Backed Securities Index
					20% - Barclays Emerging Market Bond Index
Life Cycle Options					
Fidelity VIP Freedom 2015 – Initial Class	18.35	6.42	7.54	6.51	31.49 11.70 13.56 9.54 \$\$\&P\$ 500\$
Fidelity VIP Freedom 2020 – Initial Class	20.13	6.89	8.11	6.73	31.49 11.70 13.56 9.54 \$\$\&P 500\$
Fidelity VIP Freedom 2025 – Initial Class	21.86	7.32	8.88	7.25	31.49 11.70 13.56 9.54 \$\$\infty\$ \$\$S \times P 500\$
Fidelity VIP Freedom 2030 – Initial Class	24.43	8.10	9.43	7.44	31.49 11.70 13.56 9.54 \$\$\infty\$ \$\$S \times P 500\$
Fidelity VIP Freedom 2035 – Initial Class	27.49	8.73	10.08	12.84	31.49 11.70 13.56 9.54 \$\$\infty\$ \$\$S \tilde{P}\$ 500
Fidelity VIP Freedom 2040 – Initial Class	28.52	8.81	10.18	13.00	31.49 11.70 13.56 9.54 \$\$\ill_{\text{S&P}}\$ 500
Fidelity VIP Freedom 2045 – Initial Class	28.57	8.81	10.26	13.11	31.49 11.70 13.56 9.54 \$\$\infty\$ \$\$S \tilde{P}\$ 500
Fidelity VIP Freedom 2050 – Initial Class	28.51	8.79	10.28	13.23	31.49 11.70 13.56 9.54 \$&P 500

	T	able 2 – Fixe	ed Return Inv	estments
Name/Type of Option	Ret	urn	Term	Other
Modern Woodmen of America Flexible Premium Deferred Annuity (Issued January 1, 1982 – January 31, 1990) www.modernwoodmen.org	3.5	0%	Quarterly	Guaranteed minimum interest rate of 3.50%. Current interest rate information is available at www.modernwoodmen.org or at 800-447-9811.
Modern Woodmen of America Flexible Premium Deferred Annuity (Issued February 1, 1990 – August 31, 2003) www.modernwoodmen.org	4.0	0%	Quarterly	Guaranteed minimum interest rate of 4.00%. Current interest rate information is available at www.modernwoodmen.org or at 800-447-9811.
Modern Woodmen of America Flexible Premium Deferred	taries of register Quarter	Quarterly	Guaranteed minimum interest rate of 3.00%. Current interest rate information is available at	
Annuity (Issued September 1, 2003 – December 31, 2011)	Prior to 07/01/08	3.00%		www.modernwoodmen.org or at 800-447-9811.
www.modernwoodmen.org	07/01/08 - 09/30/08	3.00%		
TOTAL DELICATION OF THE CONTRACT OF THE CONTRA	10/01/08 - 12/31/08	3.00%		Address of the second of the s
	01/01/09	3.00%		



Modern Woodmen of America MaxProvider Flexible Premium Deferred Annuity www.modernwoodmen.org	1.00%	Quarterly	This option has a guaranteed minimum interest rate established at the register date of the annuity. Contributions will earn the greater of the current interest rate or the minimum guaranteed interest rate. Current and guaranteed minimum interest rate information is available at www.modernwoodmen.org or at 800-447-9811.
Modern Woodmen of America Variable Annuity – Declared Interest Option (Issues Prior to 01/01/2012) www.modernwoodmen.org	3.0%	Annual	Guaranteed minimum interest rate of 3%. Current interest rate information is available at www.modernwoodmen.org or at 800-447-9811.
Modern Woodmen of America Variable Annuity – Declared Interest Option (Issues After 01/01/2012) www.modernwoodmen.org	1.00%	Annual	This option has a guaranteed minimum interest rate established at the register date of the annuity. Contributions will earn the greater of the current interest rate or the minimum guaranteed interest rate. Current and guaranteed minimum interest rate information is available at www.modernwoodmen.org or at 800-447-9811.

	Table 3 – Fees and Exper	ises			
Name/Type of Option	Total Annual Operating Expenses	Other			
Modern Woodmen of America Flexible Premium Deferred Annuity (Issued January 1, 1982 – January 31, 1990) www.modernwoodmen.org	N/A	N/A N/A			
Modern Woodmen of America Flexible Premium Deferred Annuity (Issued February 1, 1990 – August 31, 2003) www.modernwoodmen.org	N/A				
Modern Woodmen of America Flexible Premium Deferred Annuity (Issued September 1, 2003 – December 31, 2011)	N/A	Surrender charges apply for the first 8 years of the certificate. Surrender charges only apply to the extent total withdrawals for a certificate year exceeds 10% of the certificate value.  Schedule of surrender charges:			
www.modernwoodmen.org		The second second second	e Less than	Issue Age 59 or Greate	
		Year	Charge	Year	Charge
		1	7%	1	7%
		2	7%	2	7%
		3	7%	3	7%
		4	7%	4	6%
		5	7%	5	5%
		6	5%	6	4%
		7	3%	7	3%
		8	1%	8	1%
		9	0%	9	0%




Modern Woodmen of America MaxProvider Flexible Premium Deferred Annuity	N/A		Surrender charges apply for the first 8 years of the certificate. Surrender charges only apply to the extent total withdrawals for a certificate year exceeds 10% of the certificate value on the most recent certificate anniversary. Schedule of surrender charges:			
www.modernwoodmen.org	Alternative St.		Year	Charge		
	064		1	9%		
			2	8%		
			3	7%		
			4	6%		
	the age of the same		5	5%		
			6	4%		
	Calculation of the Calculation o		7	3%		
	n cutti		8	2%		
			9	0%		
Variable Annuity  www.modernwoodmen.org	Waived if cash va \$50,000 on the anniversa \$25 Transfe Mortality and Ex	certificate ary. er Fee pense Risk	certificate. Surrender charges only apply to the extent total withdrawals for a certificate year exceeds 10% of the certificate value. The total surrender charge will never exceed 9% of the premiums paid. Schedule of surrender charges:			
	Charge 0.003809 variable cash val		Year	Charge		
	(1.40% per		1	8%		
	See below for a		2	7%		
	subaccount c	harges.	3	6%		
			4	5%		
			5	4%		
			6	3%		
			7	2%		
			8	1%		
			9	0%		
Modern Woodmen of America Variable Annuity Subaccount Options	Total Annual Operating Expenses As a % Per \$1,000		Other			
International Ontions						
International Options  T. Rowe Price International Stock	0.95	\$9.50	*See Above			
Fidelity VIP Overseas – Initial Class	0.79	\$7.90	*See Above			
American Funds IS New World – Class 1	0.76	\$7.60	*See Above			
American Funds IS Global Small Cap – Class 1	0.74	\$7.40	*See Above			
American Funds IS Global Growth & Income – Class 1	0.63	\$6.30	*See Above			

Modern Woodmen of America 1701 1st Avenue, Rock Island, IL 61201 Phone: 309-558-3077 or 1-800-447-9811 www.modernwoodmen.org



Small Cap Options	0.84	\$8.40	*See Above
BNY Mellon VIF Opportunistic Small Cap			
Calvert VP Russell 2000 Small Cap Index	0.39	\$3.90	*See Above
JPMorgan IT Small Cap Core – Class 1	0.82	\$8.20	*See Above
Mid Cap Options			
Calvert VP S&P MidCap 400 Index	0.33	\$3.30	*See Above
American Century VP Capital Appreciation	0.89	\$8.90	*See Above
T. Rowe Price Mid-Cap Growth	0.84	\$8.40	*See Above
Fidelity VIP Mid Cap – Service Class 2	0.87	\$8.70	*See Above
JP Morgan IT Mid Cap Value – Class 1	0.76	\$7.60	*See Above
American Century VP Mid Cap Value	0.85	\$8.50	*See Above
Fidelity VIP Real Estate – Initial Class	0.67	\$6.70	*See Above
Large Cap Options			
Fidelity VIP Energy – Service Class 2	0.92	\$9.20	*See Above
Calvert VP Nasdaq – 100 Index	0.48	\$4.80	*See Above
Fidelity VIP Growth – Initial Class	0.63	\$6.30	*See Above
Fidelity VIP Contrafund – Initial Class	0.62	\$6.20	*See Above
T. Rowe Price New America Growth	0.80	\$8.00	*See Above
T. Rowe Price Equity Income	0.74	\$7.40	*See Above
BNY Mellon VIF Growth & Income	0.93	\$9.30	*See Above
Fidelity VIP Growth & Income – Initial Class	0.55	\$5.50	*See Above
Fidelity VIP Index 500 – Initial Class	0.10	\$1.00	*See Above
American Century VP Ultra	0.84	\$8.40	*See Above
BNY Mellon Sustainable U.S. Equity Portfolio	0.95	\$9.50	*See Above
BNY Mellon VIF Appreciation	0.81	\$8.10	*See Above
T. Rowe Price Health Sciences	0.94	\$9.40	*See Above
American Funds IS Growth – Class 2	0.59	\$5.90	*See Above
American Funds IS Managed Growth – Class P1	0.72	\$7.20	*See Above
American Funds IS Growth-Income – Class	0.53	\$5.30	*See Above
American Funds IS Managed Growth-Income – Class P1	0.67	\$6.70	*See Above
American Funds IS Capital Income Builder – Class 1	0.54	\$5.40	*See Above
the above the second of the second of the second of		2,313	n er year o'r yn ddiwyddol y chife a fel y gallan y chife a gallan y chife a gallan y chife a gallan a chife a
Fixed Income Options	2.25	40.00	Two 11
Fidelity VIP High Income – Service Class 2	0.92	\$9.20	*See Above
Federated Hermes Quality Bond Fund II	0.74	\$7.40	*See Above
American Funds Capital World Bond	0.82	\$8.20	*See Above
Cash Equivalent Option			
Federated Hermes Government Money Fund II	0.63	\$6.30	*See Above


Page 7 of 9 Form 361 (Rev. 06-20)



<b>Balanced Options</b>		- 0.0	and the second of the second o
T. Rowe Price Moderate Allocation Portfolio	0.85	\$8.50	*See Above
Federated Managed Volatility Fund II	0.97	\$9.70	*See Above
Life Cycle Options			Supplied the property of the solid
Fidelity VIP Freedom 2015 – Initial Class	0.51	\$5.10	*See Above
Fidelity VIP Freedom 2020 – Initial Class	0.54	\$5.40	*See Above
Fidelity VIP Freedom 2025 – Initial Class	0.56	\$5.60	*See Above
Fidelity VIP Freedom 2030 – Initial Class	0.60	\$6.00	*See Above
Fidelity VIP Freedom 2035 – Initial Class	0.63	\$6.30	*See Above
Fidelity VIP Freedom 2040 – Initial Class	0.65	\$6.50	*See Above
Fidelity VIP Freedom 2045 – Initial Class	0.65	\$6.50	*See Above
Fidelity VIP Freedom 2050 – Initial Class	0.65	\$6.50	*See Above

	Table	4 – Annuity Options	
Name	Objectives/Goals	Pricing Factors	Restrictions/Fees
Modern Woodmen of America Flexible Premium Deferred Annuity (Issued January 1, 1982 – January 31, 1990) www.modernwoodmen.org	To provide a guaranteed stream of income for life, or some other period of time, based on your account value at the time an election is made.	You have the right to elect fixed annuity payments in the form of a life annuity, a joint life annuity, life annuity with a period certain, joint life annuity with a period certain, or for a fixed amount or a fixed period of time. The payment amount will vary based on the option chosen. There is no additional cost for this benefit.	N/A
Modern Woodmen of America Flexible Premium Deferred Annuity (Issued February 1, 1990 – August 31, 2003) www.modernwoodmen.org	To provide a guaranteed stream of income for life, or some other period of time, based on your account value at the time an election is made.	You have the right to elect fixed annuity payments in the form of a life annuity, a joint life annuity, life annuity with a period certain, joint life annuity with a period certain, or for a fixed amount or a fixed period of time. The payment amount will vary based on the option chosen. There is no additional cost for this benefit.	N/A
Modern Woodmen of America Flexible Premium Deferred Annuity (Issued September 1, 2003 – December 31, 2011) www.modernwoodmen.org	To provide a guaranteed stream of income for life, or some other period of time, based on your account value at the time an election is made.	You have the right to elect fixed annuity payments in the form of a life annuity, a joint life annuity, life annuity with a period certain, joint life annuity with a period certain, or for a fixed amount or a fixed period of time. The payment amount will vary based on the option chosen. There is no additional cost for this benefit.	Any surrender charge is waived when any life or joint life settlement option is chosen. Surrender charges will apply if a fixed amount or fixed period settlement option is chosen during the surrender charge period.

Modern Woodmen of America 1701 1st Avenue, Rock Island, IL 61201 Phone: 309-558-3077 or 1-800-447-9811 www.modernwoodmen.org



Modern Woodmen of America MaxProvider Flexible Premium Deferred Annuity www.modernwoodmen.org	To provide a guaranteed stream of income for life, or some other period of time, based on your account value at the time an election is made.	You have the right to elect fixed annuity payments in the form of a life annuity, a joint life annuity, life annuity with a period certain, joint life annuity with a period certain, or for a fixed amount or a fixed period of time. The payment amount will vary based on the option chosen. There is no additional cost for this benefit.	Any surrender charge is waived when any life or joint life settlement option is chosen. Surrender charges will apply if a fixed amount or fixed period settlement option is chosen during the surrender charge period.
Modern Woodmen of America Variable Annuity www.modernwoodmen.org	To provide a stream of income for life, or some other period of time, based on your account value at the time an election is made and sub account performance.	You have the right to elect fixed or variable annuity payments in the form of a life annuity, a joint life annuity, life annuity with a period certain, joint life annuity with a period certain, or for a fixed amount or a fixed period of time. The payment amount will vary based on the option chosen. There is no additional cost for this benefit.	Any surrender charge is waived when any life or joint life settlement option is chosen. Surrender charges will apply if a fixed amount or fixed period settlement option is chosen and the period is less than the remaining surrender charge period. If the fixed amount or fixed period settlement option is greater than the surrender charge period, then the surrender charge is waived but is reapplied if the payments are commuted within the surrender charge period. See above for the applicable surrender charges.

Page 9 of 9 Form 361 (Rev. 06-20)

Process institutes and the second sec	